

# **NEC's 1310 nm** AIGalnAs MQW-DFB TOSA NX8341 Series **FOR 10 Gb/s APPLICATION**

### **FEATURES**

- · INTERNAL OPTICAL ISOLATOR
- OPTICAL OUTPUT POWER:

Pf = -2 dBm

· LOW THRESHOLD CURRENT Ith =  $8 \text{ mA TYP} @ \text{Tc} = 25^{\circ}\text{C}$ 

WIDE OPERATING TEMPERATURE RANGE:

 $Tc = -5 \text{ to } +85^{\circ}C$ 

InGaAs MONITOR PIN-PD



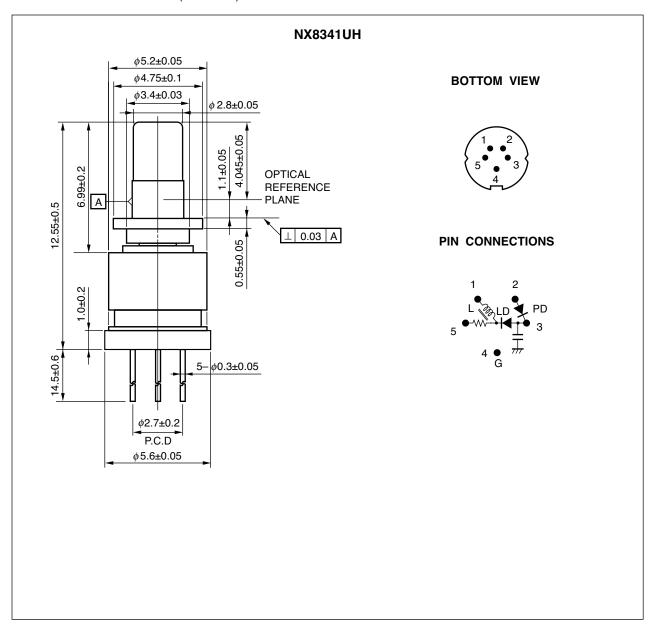
## **APPLICATIONS**

- · 10 G BASE-LW/LR
- · 10 G Fiber Channel

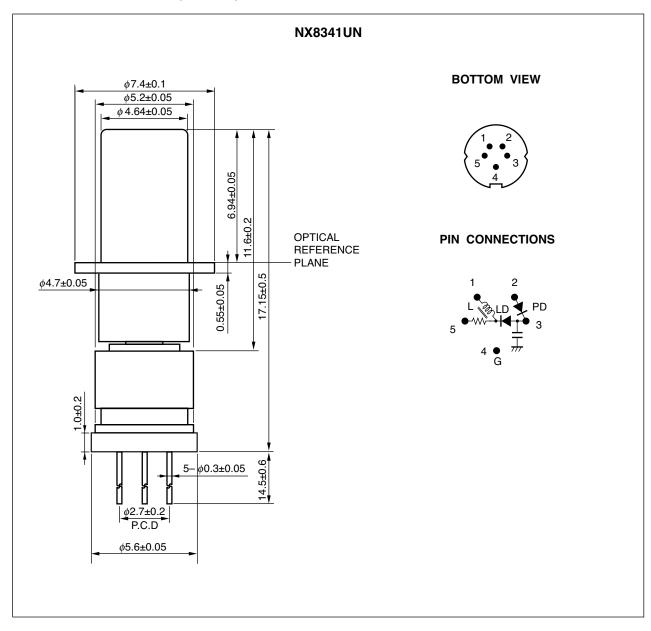
#### **DESCRIPTION**

NEC's NX8341 Series is a 1310 nm Multiple Quantum Well (MQW) structured Distributed Feed-Back (DFB) laser diode TOSA (transmitter optical subassembly) with InGaAs monitor PIN-PD in a receptacle type package designed for XENPAK/XPAK/X2/XFP transceiver.

## PACKAGE DIMENSIONS (UNIT: mm)



## PACKAGE DIMENSIONS (UNIT: mm)



## **NX8341 SERIES**

## **ORDERING INFORMATION**

PART NUMBER	RECEPTACLE TYPE	NOTE
NX8341UH-AZ*	LC	Single-ended
NX8341UN-AZ*	SC	Single-ended

\*NOTE: Please refer to the last page of this data sheet, "Compliance with EU Directives" for Pb-Free RoHS Compliance Infomation.

## **ABSOLUTE MAXIMUM RATINGS**

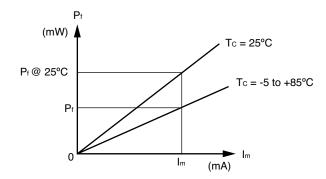
PARAMETER	SYMBOL	RATINGS	UNIT
Storage Temperature	T <sub>stg</sub>	-40 to +85	°C
Operating Case Temperature	Tc	−5 to +85	°C
Forward Current of LD	IFLD	120	mA
Reverse Voltage of LD	VRLD	2	V
Forward Current of PD	IFPD	10	mA
Reverse Voltage of PD	VRPD	20	V
Lead Soldering Temperature	Tsld	350 (3.5 sec.)	°C
Optical Output Power	Pf	5	mW

### ELECTRO-OPTICAL CHARACTERISTICS (Tc = -5 to +85 °C, BOL, unless otherwise specificed)

PARAMETER	SYMBOL	CONDITIONS	MIN.	TYP.	MAX.	UNIT
Mean Optical Output Power	Pf			-2		dBm
Peak Emission Wavelength	λρ	CW, P <sub>f</sub> = −2 dBm	1 290		1 330	nm
Side Mode Suppression Ratio	SMSR	CW, P <sub>f</sub> = −2 dBm	30			dB
Threshold Current	Ith	CW, Tc = 25°C		8	20	mA
		CW	2		40	
Differential Efficiency	ηd	CW, P <sub>f</sub> = −2 dBm, Tc = 25°C	0.02	0.025	0.04	W/A
		CW, $P_f = -2 \text{ dBm}$	0.005		0.05	
Operation Voltage	Vop	CW, P <sub>f</sub> = −2 dBm			2	٧
Monitor Current	Im	$P_f = -2 \text{ dBm}, V_R = 1.5 \text{ V}$ *1	90		700	μΑ
Monitor Dark Current	lσ	V <sub>R</sub> = 1.5 V, T <sub>C</sub> = 25°C			50	nA
		V <sub>R</sub> = 1.5 V			500	
Rise Time	tr	20-80% *1		30	50	ps
Fall Time	tf	20-80% *1		40	50	ps
Extinction Ratio	Ex	10 GbE, 10 G FC *1	4	5		dB
Tracking Error*2	γ		-1.0		1.0	dB
Input Impedance	Zin			25		Ω
Connector Repeatability	CR	With master pigtail	-1.0		1.0	dB

\*1 9.95/10.3/10.5 Gb/s, PRBS 2<sup>31</sup>-1, NRZ, Duty Cycle = 50%

#### \*2 Tracking Error: γ



$$\gamma = \left| 10 \log \frac{P_f}{P_f @ 25^{\circ}C} \right| [dB]$$

#### Life Support Applications

These NEC products are not intended for use in life support devices, appliances, or systems where the malfunction of these products can reasonably be expected to result in personal injury. The customers of CEL using or selling these products for use in such applications do so at their own risk and agree to fully indemnify CEL for all damages resulting from such improper use or sale.

California Eastern Laboratories, Your source for NEC RF, Microwave, Optoelectronic, and Fiber Optic Semiconductor Devices.

4590 Patrick Henry Drive • Santa Clara, CA 95054-1817 • (408) 988-3500 • FAX (408) 988-0279 • www.cel.com

DATA SUBJECT TO CHANGE WITHOUT NOTICE





Subject: Compliance with EU Directives

CEL certifies, to its knowledge, that semiconductor and laser products detailed below are compliant with the requirements of European Union (EU) Directive 2002/95/EC Restriction on Use of Hazardous Substances in electrical and electronic equipment (RoHS) and the requirements of EU Directive 2003/11/EC Restriction on Penta and Octa BDE.

CEL Pb-free products have the same base part number with a suffix added. The suffix –A indicates that the device is Pb-free. The –AZ suffix is used to designate devices containing Pb which are exempted from the requirement of RoHS directive (\*). In all cases the devices have Pb-free terminals. All devices with these suffixes meet the requirements of the RoHS directive.

This status is based on CEL's understanding of the EU Directives and knowledge of the materials that go into its products as of the date of disclosure of this information.

Restricted Substance per RoHS	Concentration Limit per RoHS (values are not yet fixed)	Concentration contained in CEL devices		
Lead (Pb)	< 1000 PPM	-A Not Detected	-AZ (*)	
Mercury	< 1000 PPM	Not Detected		
Cadmium	< 100 PPM	Not Detected		
Hexavalent Chromium	< 1000 PPM	Not Detected		
PBB	< 1000 PPM	Not Detected		
PBDE	< 1000 PPM	Not Detected		

If you should have any additional questions regarding our devices and compliance to environmental standards, please do not hesitate to contact your local representative.

Important Information and Disclaimer: Information provided by CEL on its website or in other communications concerting the substance content of its products represents knowledge and belief as of the date that it is provided. CEL bases its knowledge and belief on information provided by third parties and makes no representation or warranty as to the accuracy of such information. Efforts are underway to better integrate information from third parties. CEL has taken and continues to take reasonable steps to provide representative and accurate information but may not have conducted destructive testing or chemical analysis on incoming materials and chemicals. CEL and CEL suppliers consider certain information to be proprietary, and thus CAS numbers and other limited information may not be available for

In no event shall CEL's liability arising out of such information exceed the total purchase price of the CEL part(s) at issue sold by CEL to customer on an annual basis.

See CEL Terms and Conditions for additional clarification of warranties and liability.